
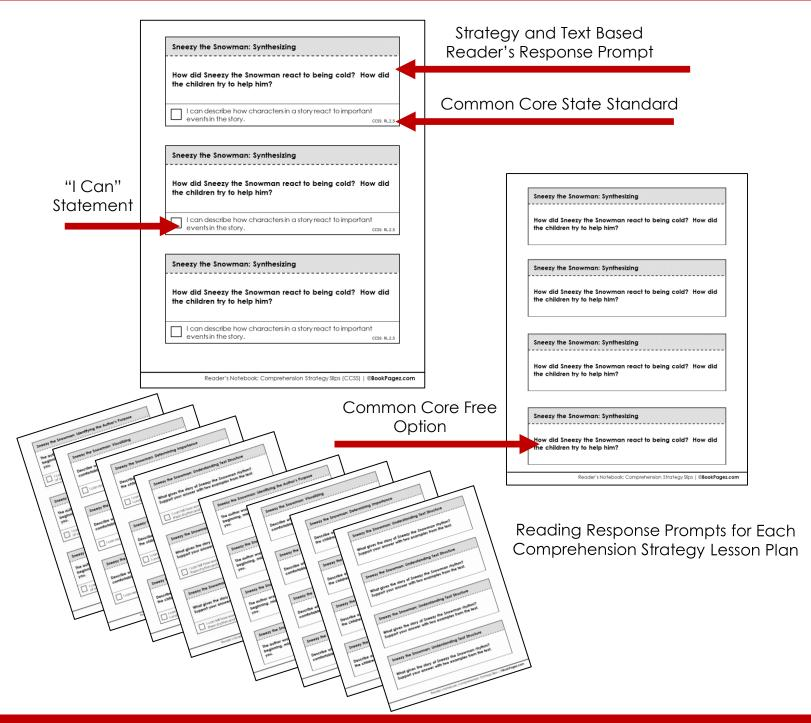
Here's What You'll Get in the Sneezy the Snowman Super Pack

5 Comprehension Strategy Lesson Plans and Practice Pages



Text Structure

Writing About Reading with Optional CCSS Alignment



5 Comprehension Strategy Graphic Organizers



Author's Purpose



Visualizing



Determining Importance

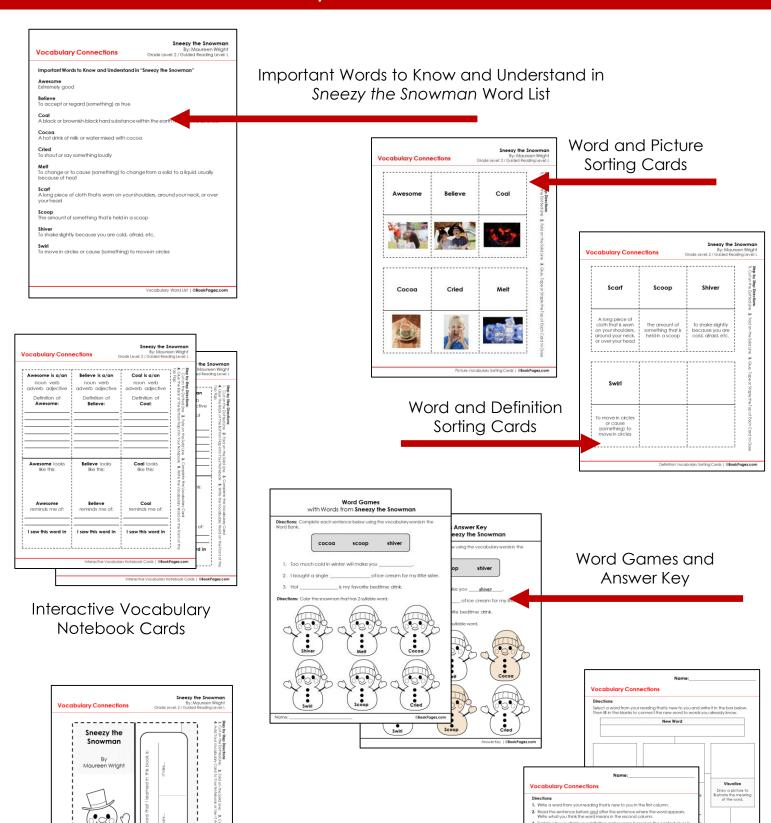


Understanding Text Structure



Synthesizing

Vocabulary Connections Resources




Vocabulary Word Extension Activities

Personalized Vocabulary Bookmark

Word Work Lesson Plan and Activities

Instructional Focus Based on the Words in the Book



Step by Step Lesson Plan

List of words in the book that match the instructional focus

Sneezy the Snowman By: Maureen Wright Grade Level: 2 / Guided Reading Level: L Word Work Interactive Exploration Step 3: Interactive Exploration Prepare for the game by assigning one person to be the caller. Use scisons to cut out the Caller Cards. Place them upside down in a pile in front of the caller. Distribute a Player Sheet to the players. Instruct players to choose nine words from the Word Bank. Withet the nine words on the "Game Most"; one word per box. Start the game by telling the caller to choose a card from their dock. The caller reads the word. If the word is on a player's open the player is a control of the word in the caller to control of the **Guided Word** Work Practice Step 4: Copy one R-Controlled Word Match for each learner. Begin by reading the words in the column. Draw a line from a word to a matching Practice image. Monitor students as they work. Step 5: **Group Discussion** Bring the students back together. Ask students to explain what they learned about words based on the work they completed. Invite students to turn and talk with a partner about their word. Reconnect and Reflect on Word work. • Invite 2-3 students to share what they learned with the group. Ask students to be on the lookout for **r-controlled syllable** in their own reading. Tell them to write their words on a sticky note and add them to the anchor chart (review the added sticky notes with the class later in the day or before moving on to the next word work lesson). Extend Word Work (optional) Afternatively, students can keep track of the words using the Word Detective worksheet. Word Work Lesson Plan | @BookPagez.com


Optional Activity to

Extension Activity



Independent Practice Page





	R-Controlled Word Mate Word Work Practice Pa	
Directions: Read the a matching image.	words in the middle column. Dra	w a line from a word to
37	birthday	
.\W.	turkey	
	splder	
	barn	8 8 8 8 8
	tiger	
	car	
Jan 78	shark	97
	fingers	
MM	bird	2
	shirt	300-2
Name:	Independent Word Wo	ork Practice @BookPagez.com

Assessments

Running Record
Assessment:
Use the first 100 words
from the text to assess
oral reading fluency

Acc Erro	uracy Rate: (# of words r Rate: (# of incorrect wo	correct/100 words) ords/100 words) rords self-corrected/100 wor				
	Fasy	Instructional	e: (100/seconds read x 60)			
		f-Correction M = Meaning e/Syntax V = Visual		COUNT INFORMATIO		
Page			1	E SC	E MSV	SC
1	Sneezy the Snowman shivere	ed. "Br-r-r.				
	It's cold out here, that's for su	re.				
	I need a drink to warm me up	o!"				
	So					
2	He drank cocoa from a cup.					
	He said with a smile, "I like thi	s a lot."				
3	And then-right there-believe it or not					
4	he melted from drinking something too hot!					
	The children cried out, "Wha					
	A voice from the puddle said					


Common Core Assessment:

One question for each Reading Informational OR Reading Literature standard (1-9) Sneezy the Snowma CCSS Assessment Score: /9 1. Why did Sneezy the Snowman melt? Sneezy the Snowman melted because he drank a warm cup or B Sneezy the Snowman melted because he sat in a hot tub. 5. What is Sneezy the Snowman's problem? (RL.2.5) (A) Sneezy the Snowman is sick. He is cold and keeps trying to warm up with things that melt him. Sneezy the Snowman doesn't know how to make friends. Sneezy the Snowman lives in a warm climate. $igathbox{f A}$ Sneezy the Snowman should learn to be a good friend. 6. Who is telling this story? (RL.2.6) B Sneezy the Snowman should learn how to stay cold. A The birds are telling the story. © Sneezy the Snowman should learn to stay away from hot things B Sneezy the Snowman is telling the story (D) Sneezy the Snowman should learn to stay healthy. The author is telling the story. 3. Who are the major and minor characters in the story? D The children are telling the story. Sneezy the Snowman is the major character in the story. What clues do the illustrations in the story provide to help you understand the setting in the story? (RL.2.7) A The illustrations of wind and snow help me understand the setting in the story. Answers A and B are correct. B The illustrations of children bundled up in warm clothes helps me understand the setting of the story. None of the above. What rhymes with "cold wind blew"? \bigodot The illustrations of Sneezy the Snowman shivering help me understand the setting of the story. Answer Key (A) Snowflakes flew. All of the above B They rebuilt Sneezy. Contrast Sneezy the Snowman with Snowmen at Night by Caralyn Buehner. What is different about the two books? [RL2.9]

Sneezy the Snowman keeps melting. The snowmen in Snowmen at Night do not melt. C I like this a lot. Sneezy the Snowman likes to ice skate. The snowmen in Snowmen at Night are afraid to ice skate. (D) I'm way too hot. Sneazy the Snowman comes to ille at riight when the children are asleep. The snowmen in Snowmen at Night playwith children during the day.


Sneezy the Snowman does not like to play with children. The snowmen in Snowmen at Night like to play with children. CCSS Assessment 2nd Grade Reading Standards for Litera Compare Sneezy the Snowman with Snowmen at Night by Caralyn Buehner. What is the same about the two books? Both books are written in rhyme. Both books are about snowman chanalna. Both books have snowman acting like humans All of the above. CCSS Assessment 2nd Grade Reading Standards for Literature | **BookPagez.com**

Extension Activity



Bonus Extension Activity

Complete Common Core Alignment



Comprehension Strategy Lesson Plan and Resource Common Core Alignment



Vocabulary Connections Common Core Alignment




Word Work Common Core Alignment

Student Facing Resources in Spanish for Sneezy the Snowman Super Pack

5 Comprehension Strategy Practice Pages

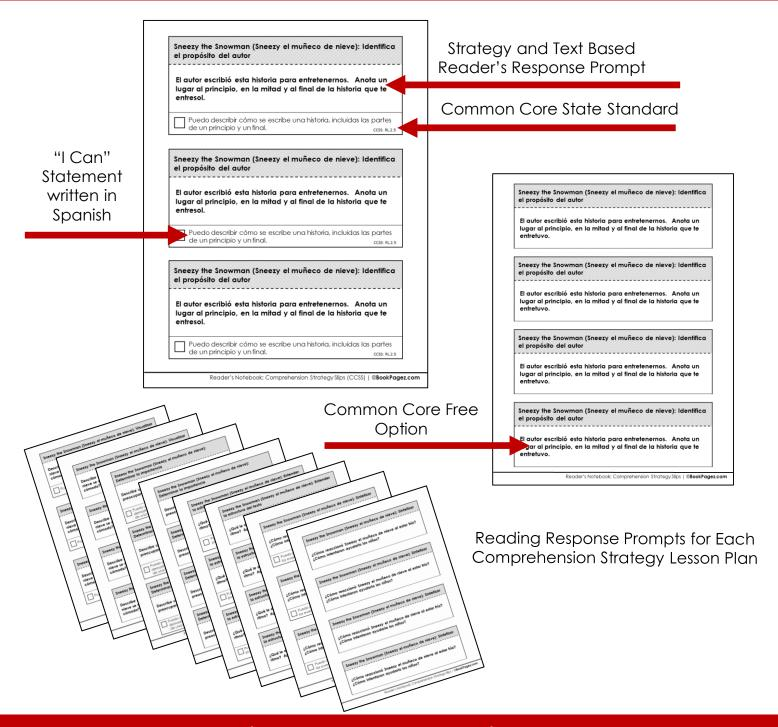
Visualizing Practice Page Answer Key Page by Page Tu turno para practicar: Visualizar con Sneezy the Snowman (Sneezy el muñeco de nieve) Guided Questions con Sneezy the Snowman (Sneezy el muñeco de nieve) Las respuestas varían. Podrían incluir: Veo a niños abrigados con ropa Página 5: abrigada y rodando por la nieve. Escucho risas y voces felices y puedo sentir la nieve fría y el aire en mi piel ¿Cómo te sientes al tragarla bebida caliente? Las respuestas varían. Podrían incluir: La taza de cacao se siente ¿Cómo te sientes al tragarla bebida caliente? Las respuestas varían. Podrían incluir: Siento que la bebida cálida y ¿Cómo se siente Sneezy el muñeco de nieve al recibir el sombrero? dulce me calienta mientras trago Sample answers written in Spanish Cómo se siente Sneezy el muñeco de nieve al recibir el sombrero? ¿Qué palabras te ayudan a visualizar sus sentimientos? ezy el muñeco de nieve se siente sorprendido y feliz de recibir el sombrero. ¿Qué palabras te ayudan a visualizar sus sentimientos? Las palabras "agradable sorpresa" me ayudan a visualizar cómo Sneezy, el muñeco de nieve, se siente al

recibir el sombrero



Determining Importance Synthesizing

Writing About Reading with Optional CCSS Alignment



5 Comprehension Strategy Graphic Organizers



Author's Purpose



Visualizing



Determining Importance



Understanding
Text Structure



Synthesizing

Extension Activity

Nombre:	La fecha:				
Direcciones:					
Sneezy el muñec derretimiento uso	o de nieve se derritió tres veces. Escribe sobre los tres eventos del ando palabras de secuencia como "primero", "siguiente" y "luego".				
detreilmento ox	and palabra de secuencia como primero, siguiente y ruego.				
	Extension Activity @BookPagez.com				